Tan Tock Seng **National Healthcare Group**

Improve Appropriate Referral

of Contrast Enhanced Ultrasound (CEUS)

in Diagnostic Radiology TTSH

Adj Asst Prof Ashutosh Prakash

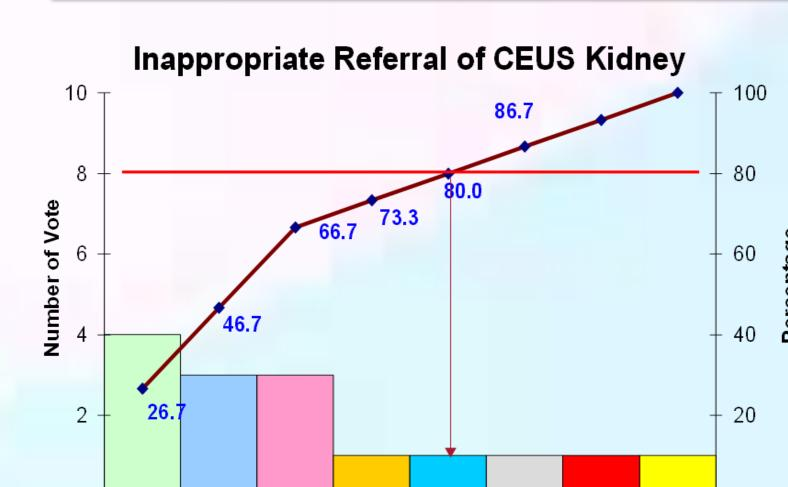
Department of Diagnostic Radiology

Mission Statement

To increase appropriate referral of Contrast Enhanced Ultrasound (CEUS) in Diagnostic Radiology TTSH from 33% to >75% in 6 months

Team Members

	Name	Designation	Department		
Team Leader	Adj Asst Prof Ashutosh Prakash	Senior Consultant	Radiology		
Team	Dr Ormasa Maria Constancia	Consultant	Radiology		
Members	Dr Tan Teck Wei	Consultant	Urology		
	Ms Jegatheeswari	Executive Asst	Radiology		
	Ms Quijano Jocelyn Soriano	iano Principal Radiolo Radiographer Radiolo			
Sponsor	nsor Adj A/Prof Gregory Kaw HOD Radio		Radiology		
Facilitator	A/Prof Thomas Chee				



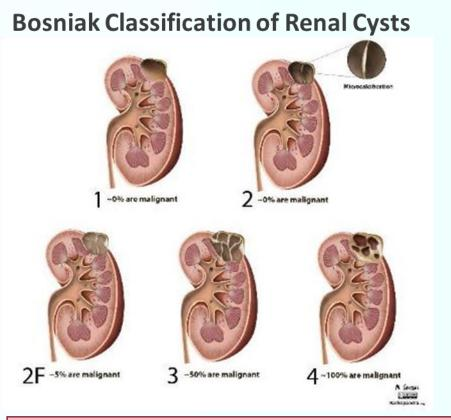
Pareto Chart

		Cause A Cause B Cause C Cause D Cause E Cause F Cause G Cause H	Knowledge Gap of Error by PSA Knowledge Gap of Typo error by Uro Limited time slot	of Sonographe of Urologists of Patients ologist for CEUS of Patients ologist of Patients	
	ion	Implem	entation		
Root Cause	Inte	ervention		-	ate
Cause A: Knowledge Gap of Radiologists	PDSA 1: Review t Reporting Guideli	5 Nov 2019			
Cause B: Knowledge Gap of Sonographers	PDSA 2: Scanning Bosniak Classifica	5 Jan 2020			
Cause C: Knowledge Gap of Urologists	PDSA 3: Orientate Registrars / Medie Urology Departme Bosniak Classifica	5 Mar 2020			
Cause D: Error by PSA	PDSA 4: Meet PSA correct workflow	5 May 2020			
Cause E: Knowledge Gap of Patients	PDSA 5: Patient E using Patient Info	5 Jul 2020			



Adding years of healthy life

Evidence for a Problem Worth Solving



СТ	⁻ Scan Guided Classification. Ultrasound usually the 1 st
	modality. CEUS is an alternative to CT Kidneys.
	"NOT ALL CYSTS NEED CT OR CEUS"

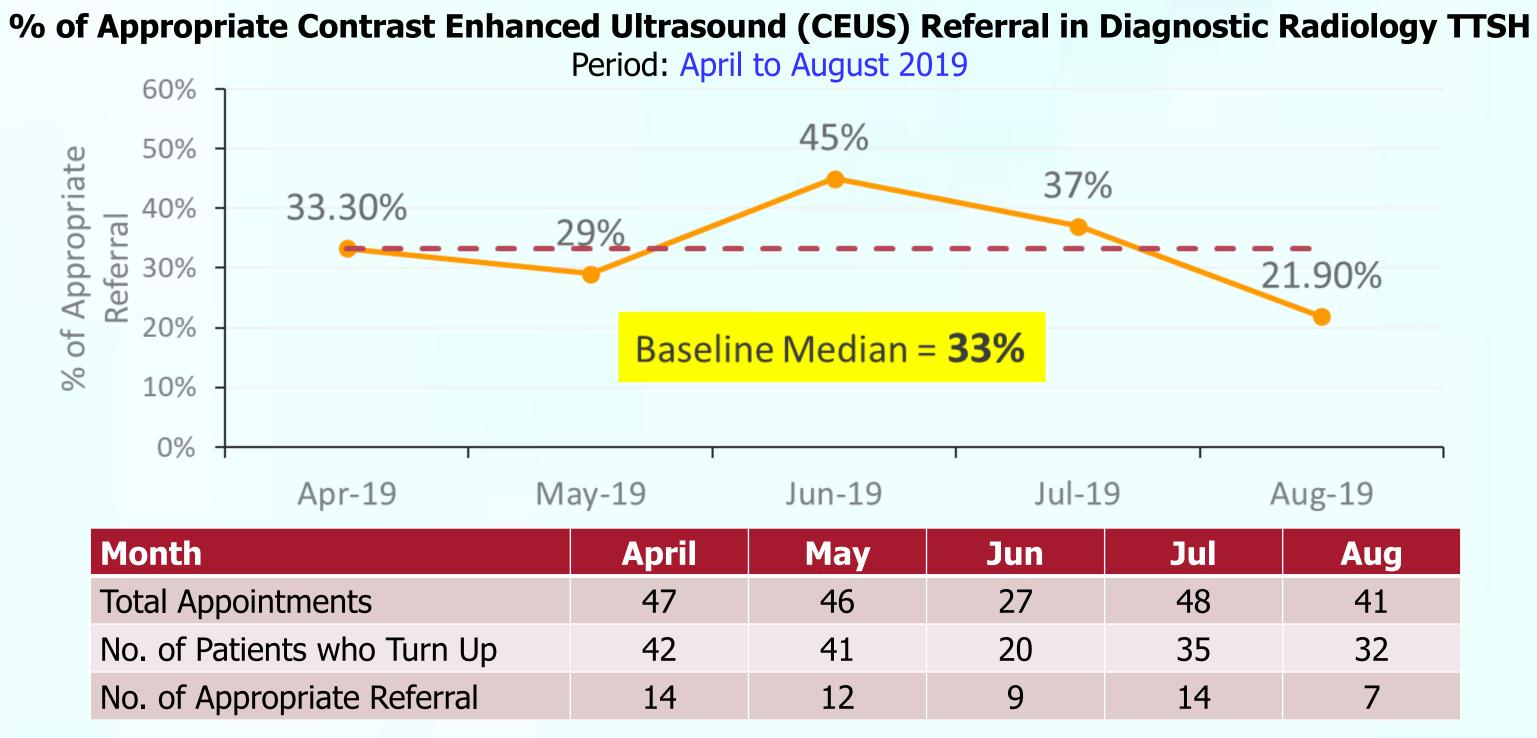
Based on total CEUS appointments given in May 2019: 46

25 Investigations Done (24 kidney, 1 liver)

16 Cancelled by Radiologist

5 Patients did not turn up

Impact: Time slot and resources wasted and long patient appointment waiting time



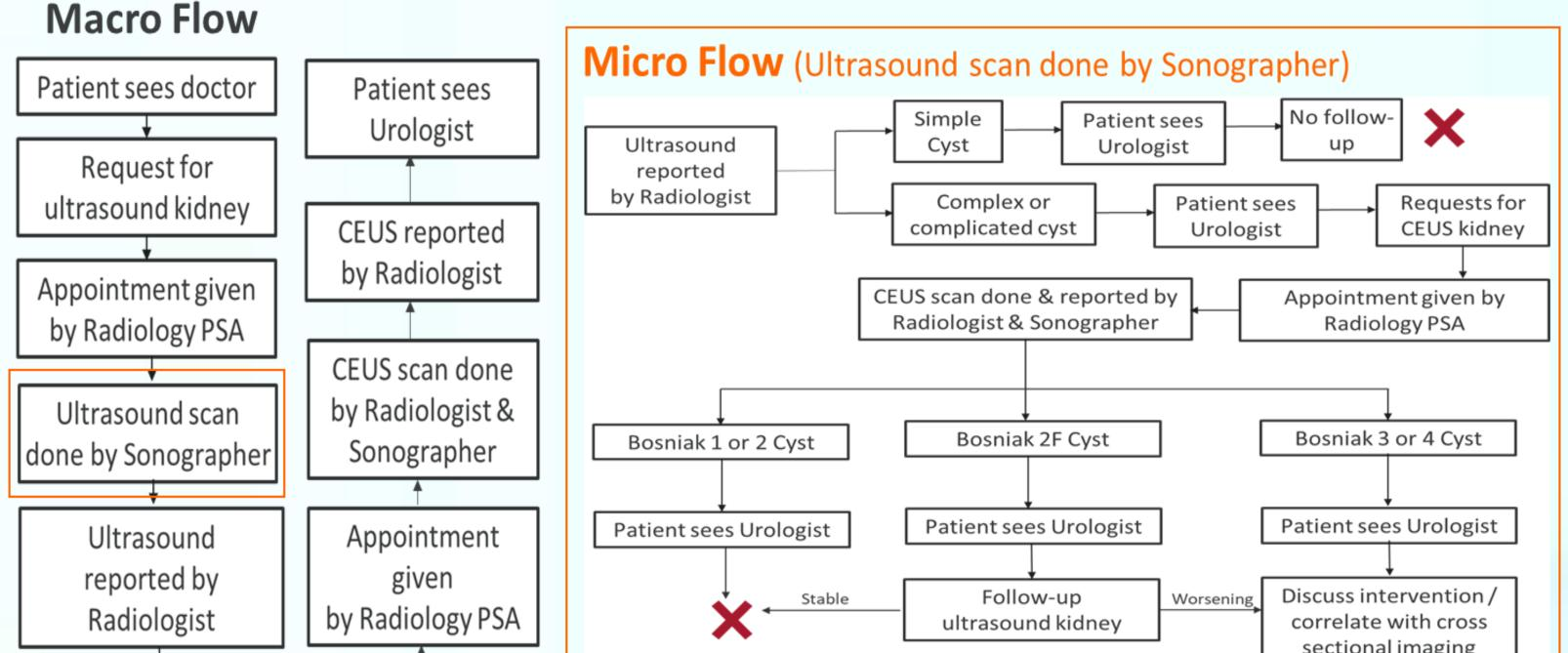
Results

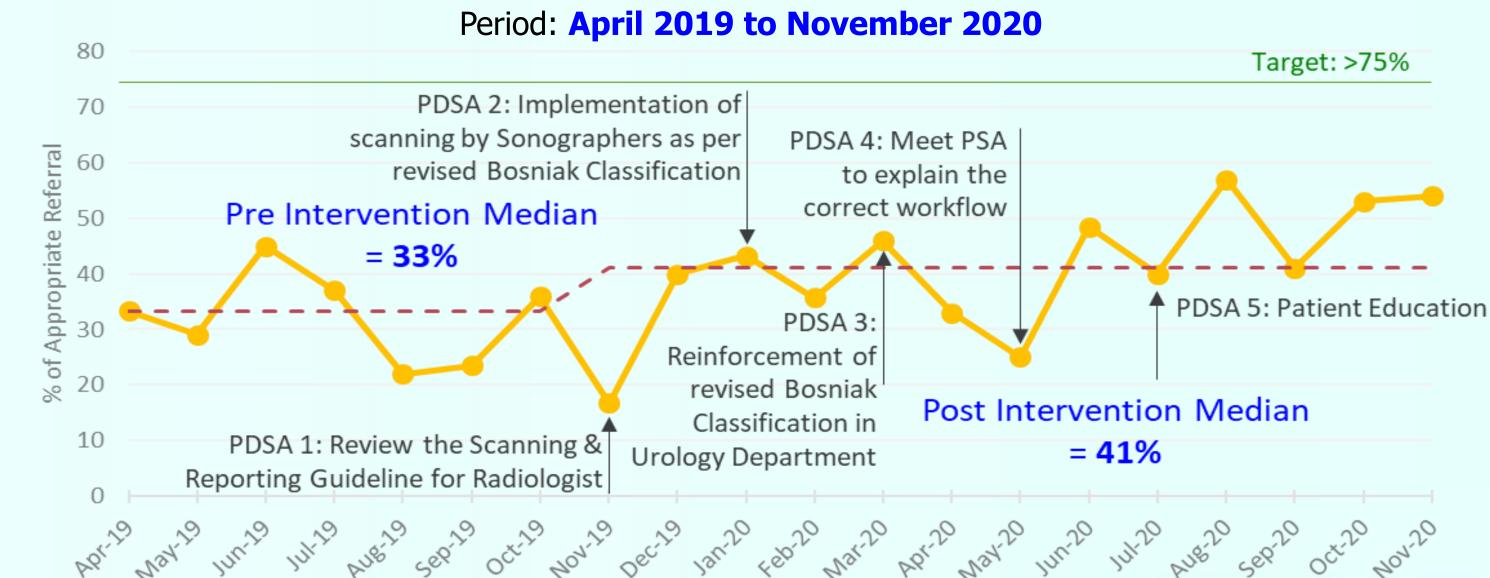
Percentage of Appropriate Contrast Enhanced Ultrasound (CEUS) Referral

in Diagnostic Radiology TTSH

Note: Appointment wait time from April to August 2019: 8 weeks

Flow Chart of Process





			•																	
Month	Apr	Мау	Jun	Jul	Aug	Sep	Oct	Nov	Dec	Jan	Feb	Mar	Apr	May	Jun	Jul	Aug	Sep	Oct	Nov
Total Appointments	47	46	27	45	41	38	43	35	33	44	38	36	28	20	44	23	22	34	32	29
No. of Patients who Turn Up	42	41	20	38	32	34	39	30	25	37	28	26	21	16	33	20	21	29	30	26
No. of Appropriate Referral	14	12	9	14	7	8	14	5	10	16	10	12	7	4	16	8	12	12	16	14

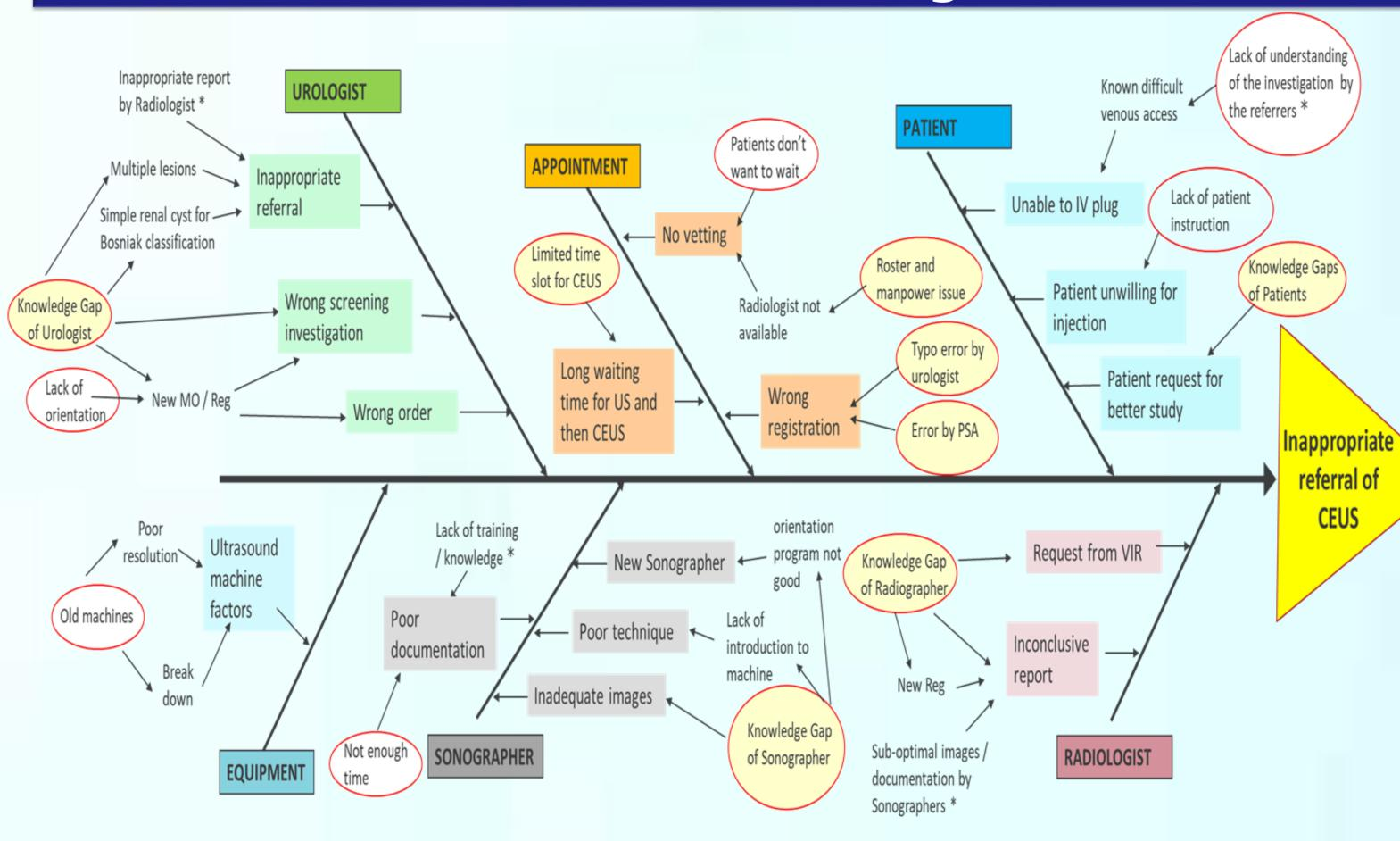
Note: There is **NO** appointment wait time for CEUS from August to November 2020

				Intervention Sep to Nov 2020			
No. of non-indicated CEUS (average per month)	8 1						
Total Cost Avoidance (Per Month)	(8-1) x \$200 = \$1,400						
Total Cost Avoidance (Annualized)	\$1400 x 12 = \$16,800						
<u>Note</u> : Unit cost for CEUS = \$200							
Lessons Learnt							
 Learnt the methodology Team work Everyone in the process It takes more than one 	s must be convinced		vince				

*	
Patient SOC	Request for CEUS
(Urologist)	kidney

sectional magning
Ļ
Surgery / FRA / Conservative

Cause and Effect Diagram



5. Difficult to change habits and mindset

6. Satisfying

Strategies to Sustain

- 1. Continue monitor patient waiting time for CEUS
- 2. Continue monitor percentage of appropriate referral
- 3. Audit ultrasound reports and CEUS referrals. Obtain feedback.
- 4. Re-inforce the guideline to new sonographers and Radiology / Urology **Registrars and Medical Officers.**
- 5. Share experience with other hospitals and clinics